All students who wish to study in France for **more than 90 days** must follow the Campus France procedure **before applying for a visa**. Campus France's process and the visa application process are distinct from each other. Please keep this in mind as it may be in your best interest to submit your Campus France application as soon as possible.

The 3 STEP Campus France USA process

STEP 1 | create my Etudes en France account and | submit my online application

STEP 2 I pay online the Campus France fee

STEP 3 | email the payment receipt to jlorecki@syr.edu



STEP 1 I <u>create</u> my *Etudes en France* account and I <u>submit</u> my online application

Create your Etudes en France account

1) Go to <u>usa.campusfrance.org</u> and register to *Etudes en France*











I am an undergraduate or graduate student in the U.S who has been selected to study for one or two semesters in a partner university in France and I received an official acceptance letter

2) Select *English* at the top right corner of the screen and then *Register*

English | Español

« II »



ci-dessous, et vous souhaitez poursuivre des études en France ?

Ce portail a été mis en place pour simplifier vos démarches de pré-inscription auprès de plus de 250 universités et écoles en France, et pour vous aider à préparer votre demande de visa.

Liste des pays : Algérie, Argentine, Bénin, Brésil, Burkina Faso, Cameroun, Chili, Chine, Colombie, Comores, Congo, Corée du Sud, Côte d'Ivoire, Egypte, Etats-Unis, Gabon, Guinée, Inde, Indonésie, Iran, Japon, Liban, Madagascar, Mali, Maroc, Maurice, Mauritanie, Mexique, Pérou, Russie, Sénégal, Singapour, Taïwan, Togo, Tunisie, Turquie, Vietnam.

Candidats à des études en France - conseils pour une première utilisation

Une initiative de :



Je m'inscris









Tous droits réservés - Ministère des Affaires étrangères et du Développement international 2017 - v3.41.6



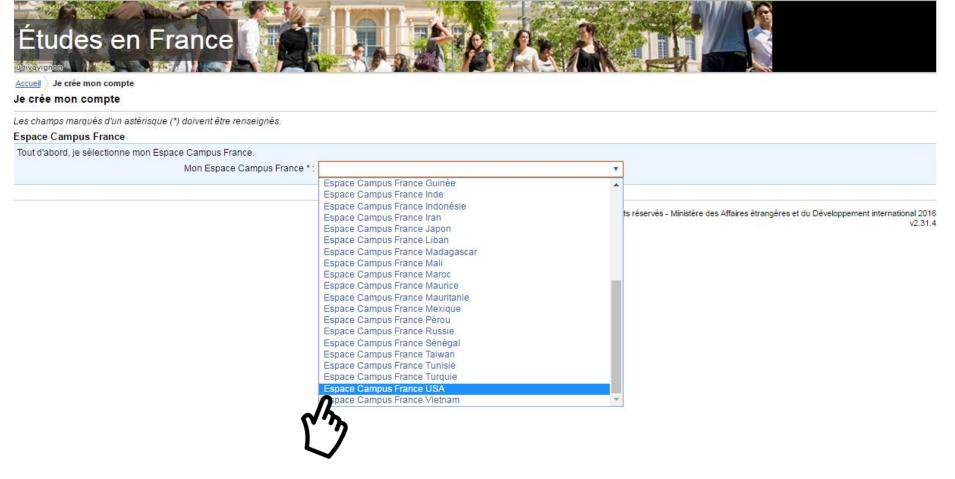


I am an undergraduate or graduate student in the U.S who has been selected to study for one or two semesters in a partner university in France and I received an official acceptance letter

3) Select Espace Campus France USA



This section is in French. You will be able to change the language once you have selected "Espace Campus France USA"



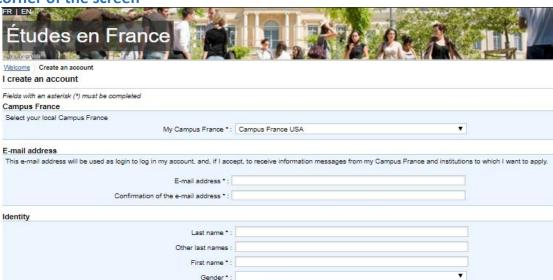


I am an undergraduate or graduate student in the U.S who has been selected to study for one or two semesters in a partner university in France and I received an official acceptance letter

4) Select EN (to switch into English) at the top left corner of the screen







(i.e: 31/12/1980)

In order to receive the requested document for your visa application, it is mandatory that you keep the first box checked.



Type of ID *	
	(i.e: 31/12/1980)
Expiration date (dd/mm/yyyy)	:
Number of ID document *	

Date of birth (dd/mm/yyyy) *

Country of birth *

Country of nationality *:

Country of issue of the ID *:

City of birth *

Miscellaneous

- I accept to receive emails about the status of my file
- I accept to receive information about studies in France in my personal mailbox

To finalize the account, fill out carefully the information below as they appear on the ID.

I accept to be registered at the Alumni network of the French Embassy

6) Click Create an account

Welcome Confirmation of the creation

5) Fill out the form carefully

WARNIN



Confirmation of the creation

Your account creation request is in process.

An e-mail has been sent to the e-mail adress you indicated

The e-mail contains a link you must click on to activate your account

If you do not receive an e-mail after 24 hours, please contact Campus France USA



I am an undergraduate or graduate student in the U.S who has been selected to study for one or two semesters in a partner university in France and I received an official acceptance letter

7) Check your emails and click on the link to activate your account. Then, create a password.



Didn't receive the activation email?

Check your spam folder!!



8) Now you can log into your Etudes en France account



Page | 6 (MAJ le 100118)

An initiative of :

CONNECTION

Register



Forgotten password?

1. Before your first log-in:

To create an account, you must have:

- · A scanned copy of your identity document,
- A recent photo (portrait format no larger than 50 kB),

Korea, Syria, Taiwan, Togo, Tunisia, Turkey, United States, Vietnam.

Candidates to study in France – advice for first-time users

List of countries: Algeria, Argentina, Benin, Brazil, Burkina Faso, Cameroon, Chile, China, Colombia,

Comoros, Congo, Côte d'Ivoire, Egypt, Gabon, Guinea, India, Indonesia, Iran, Japan, Lebanon, Madagascar, Mali, Mauritania, Mauritius, Mexico, Morocco, Peru, Russia, Senegal, Singapore, South

A valid e-mail address which you check regularly.



Fill out your application

What documents do I need to submit online?

Applicants are required to upload the following documents:

- A headshot (format: JPG, size: 50KB max)
- An official photo ID: passport, state ID, driver's license (format: JPG, size: 300KB max)
- An official acceptance letter (format: JPG, size: 300KB max)



What is an official acceptance letter?

The official acceptance letter must include the following:

- Your full name
- Institutional letterhead
- Exact start and end dates (day, month, and year) of the academic program you are participating in
- Full contact information for the individual issuing the offer or acknowledgment
- Signature or stamp
- o Full address of the institution which will host the program in France

We do not allow applicants to submit an unofficial email of their acceptance.



Tips to upload documents:

If the document you are trying to upload is too big, please try the following:

- 1- Use the snipping tool
- 2- Take a picture with your phone or camera on a low quality/pixel setting
- 3- For Macs:
 - Open the PDF, then choose File >Export.
 Click the "Quartz Filter" pop-up menu,
 then choose Reduce File Size.







I am an undergraduate or graduate student in the U.S who has been selected to study for one or two semesters in a partner university in France and I received an official acceptance letter

9) Go to "Students already accepted"



Welcome

Reception

Welcome Etudes en France!



USXX-XXXXX is your Personal Etudes en France Identification number



If, you are a study-abroad/exchange/dual-degree student, please fill out your application by clicking Students already accepted at the top of this page and then selecting I am a study-abroad/exchange/dual-degree student.

If you are NOT a study-abroad/exchange/dual-degree student AND you have been accepted to an institution in France (ex: language class, professional training, etc.), please fill out your application by clicking Students already accepted at the top of this page and then selecting I am NOT a study-abroad/exchange/dual-degree student (...)

If you are an undergraduate or graduate school candidate in France and therefore you haven't been accepted yet, please fill out your application by clicking Students not yet accepted at the top of this page.

If you don't t know the available programs in France, please visit Campus France USA or ONISEP to help you find the program that suits you!

Sincerely, Campus France USA



Please keep your ID number handy as it will be requested of you every time you contact Campus France.



I am an undergraduate or graduate student in the U.S who has been selected to study for one or two semesters in a partner university in France and I received an official acceptance letter

10) Select in the scroll down menu "I am a study-abroad/exchange/dual-degree student" and click on "Add"



Students already accepted

→ 1 - Finalize the procedure

*

Select your study program in France and upload your official acceptance letter. Select the category that applies to your situation.

Select a program

You can combine several programs (i.e. French as a foreign language program followed by a Master's degree program)

You can't combine several degree seeking programs (i.e. 2 Master's programs)

I am a study-abroad/exchange/dual-degree student

Add:

Add

Personal information

Complete your file (personal information, education and diplomas, language tests...)

Confirm the information and submit the application

Make sure you have filled out the form correctly before you submit it to Campus France USA. Warning: this is your final choice

2 - Campus France USA is reviewing my file

>>

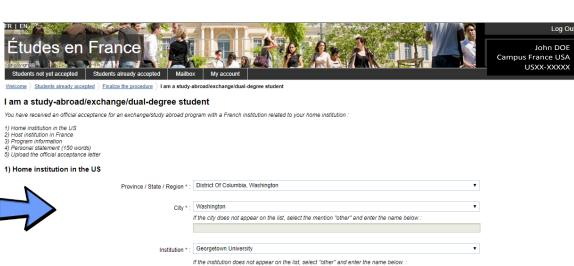




I am an undergraduate or graduate student in the U.S who has been selected to study for one or two semesters in a partner university in France and I received an official acceptance letter

11) Provide the program information

Complete parts 1 and 2: **Home and Host Institutions**



Where do you study in the United States?



Where will you study in France?

tution in France

If you have not found your host institution on the lists above, please click on the following button: "Find your French Institution

Find your French Institution

Host Institution

Option 1: Your French institution is listed in the dropdown menu

- Select the Institution + the Campus
- Continue to part 3 (skip to page 12)

Option 2: Your French institution is NOT listed in the dropdown menu

See page 11 for instructions



I am an undergraduate or graduate student in the U.S who has been selected to study for one or two semesters in a partner university in France and I received an official acceptance letter

Option 2: Your French institution is NOT listed in the dropdown menu

- Click on the blue button "Find your French institution"
- Search for your institution in the search window

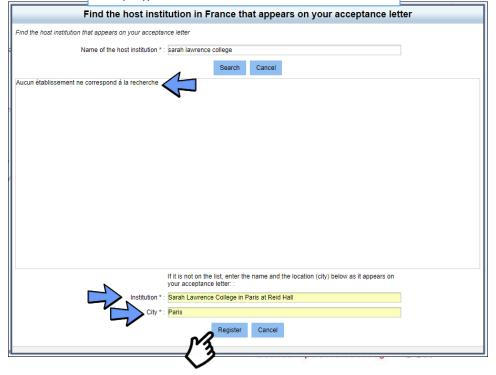


 If your institution appears in the search results, select the campus/site and click "Register" to add the program



 If your search yields no results, retype in the name of the French institution/program as it appears on your Acceptance Letter and the location and click "Register" to add the program

Find the host institution in France that appears on your acceptance letter
Find the host institution that appears on your acceptance letter
Name of the host institution * : american business school
Search Cancel
□Site de Paris
⊟IPAG Business School
☐ IPAG Business School
Site de Nice
Site de Paris
If it is not on the list, enter the name and the location (city) below as it appears on your acceptance letter:
Institution *:
City*:
Page 11
-0-1



I am an undergraduate or graduate student in the U.S who has been selected to study for one or two semesters in a partner university in France and I received an official acceptance letter

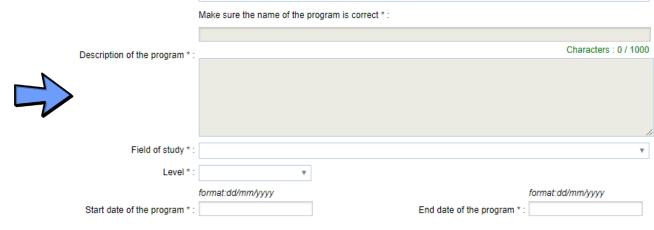
11) Provide the program information (Continued)

Complete parts 3 and 4: Program Information and Personal Statement

Study-abroad/exchange/dual-degree program *:

3) Program information

If the "Program information" section doesn't populate automatically after filling in your Home and Host Institution, please provide all the requested information.



4) Write a personal statement

Explain why you want to study in France and why you have chosen this institution


Motivations to study in France *

Write a short paragraph (min. 150 words) about your motivations to study in France, then click "Register".



Main study-program

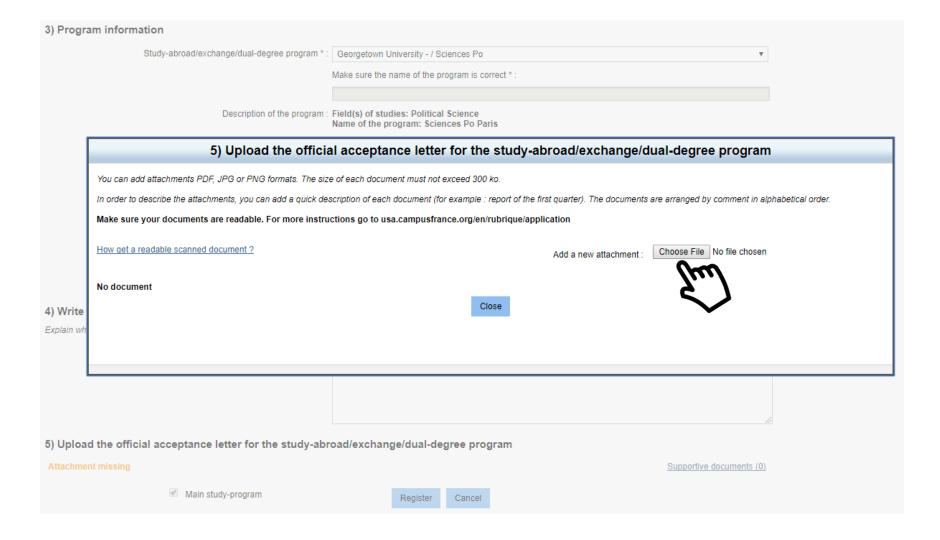




Characters: 0 / 1500

I am an undergraduate or graduate student in the U.S who has been selected to study for one or two semesters in a partner university in France and I received an official acceptance letter

12) You will then be prompted to complete Step 5) "Upload your official acceptance letter" (format: JPG, size: 300KB max)





I am an undergraduate or graduate student in the U.S who has been selected to study for one or two semesters in a partner university in France and I received an official acceptance letter

13) Check that the attachment (supportive document) is legible and click on "Register" to save the program information

Page | 14

(MAJ le 100118)

Main study-program

Institution *:	Sciences Po (Site de Paris)	•	
Campus *:	Site de Paris	•	
	If it is not on the list, Select "Other" and enter the name and the location (city) below.	*.	
Institution *:			
City *:			
3) Program information			
Study-abroad/exchange/dual-degree program * :	Georgetown University - / Sciences Po	•	
	If it is not on the list, select the option "Other" and I enter the name below. * :		
	Field(s) of studies: Political Science Name of the program: Sciences Po Paris		
	Description of the program (up to 500 characters): An undergraduate exchange whereby Georgetown students directly enroll to take courses in French (and ot appropriate languages for the 'campus délocalisés'.		
Field of study * :	Political Science and Economics		
Level *:	MULTIPLE LEVELS		
	format:dd/mm/yyyy format:d	ld/mm/yyyy	
Start date of the program * :	01/09/2017 End date of the program * : 31/12/2	<u> </u>	
4) Write a personal statement			
Explain why you want to study in France and why you have chosen thi			
Motivations to study in France *:	Char Actuellement étudiant en économie et science politique, je me spécialise dans l'inte		
	macroéconomie, la politique internationale et interne, avec une orientation particulièr		
	du pétrole et l'économie de la santé publique. Afin d'avancer ma connaissance scola un environnement tel cosmopolite que Paris, j'ai envie d'étudier à Sciences Po Paris.	correctly and is legible!	
5) Upload the official acceptance letter for the study	y-abroad/exchange/dual-degree program		
Complete	Supporti	ive documents (1)	

I am an undergraduate or graduate student in the U.S who has been selected to study for one or two semesters in a partner university in France and I received an official acceptance letter

14) Click on Personal information



Students already accepted

→ 1 - Finalize the procedure *

Select your study program in France and upload your official acceptance letter. Select the category that applies to your situation.

Select a program

You can combine several programs (i.e. French as a foreign language program followed by a Master's degree program)
You can't combine several degree seeking programs (i.e. 2 Master's programs)



Main study-program

Study-abroad/exchange/dual-degree program

Georgetown University - / Sciences Po Sciences Po - Site de Paris From 01/01/2018 to 30/06/2018

Complete

Modify
Delete
Supportive
documents (1)

Personal information Incomplete

Complete your file (personal information, education and diplomas, language tests,...)

Confirm the information and submit the application

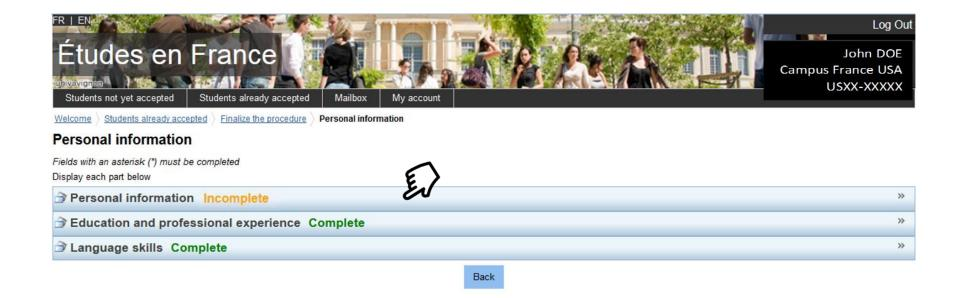
Make sure you have filled out the form correctly before you submit it to Campus France USA. Warning: this is your final choice.



15) Personal Information

<u>Option 1: You found your program in our system</u> and its description appeared automatically when you filled out the "Program Information" section:

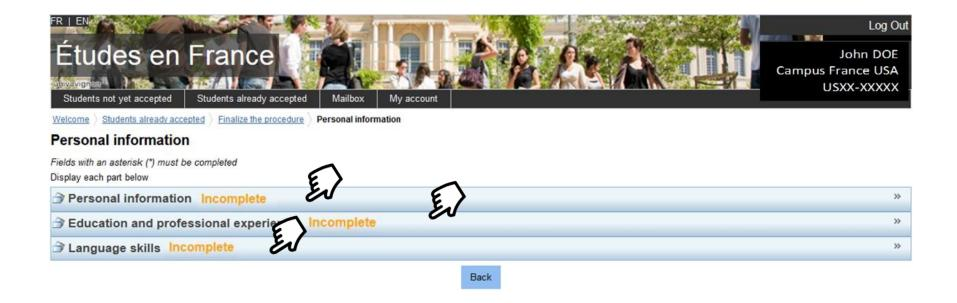
You are exempt from filling out The "Education and professional experience" and "Language skills" sections. These sections will automatically appear as "Complete". Click on Personal Information. Proceed to Page 18.



I am an undergraduate or graduate student in the U.S who has been selected to study for one or two semesters in a partner university in France and I received an official acceptance letter

<u>Option 2: You did not find your program in our system</u> and its description didn't appear automatically when you filled out the "Program Information" section. You entered the information yourself:

You must fill out all 3 sections – Personal Information, Education and Professional Experience, and Language Skills. They will appear "Incomplete".



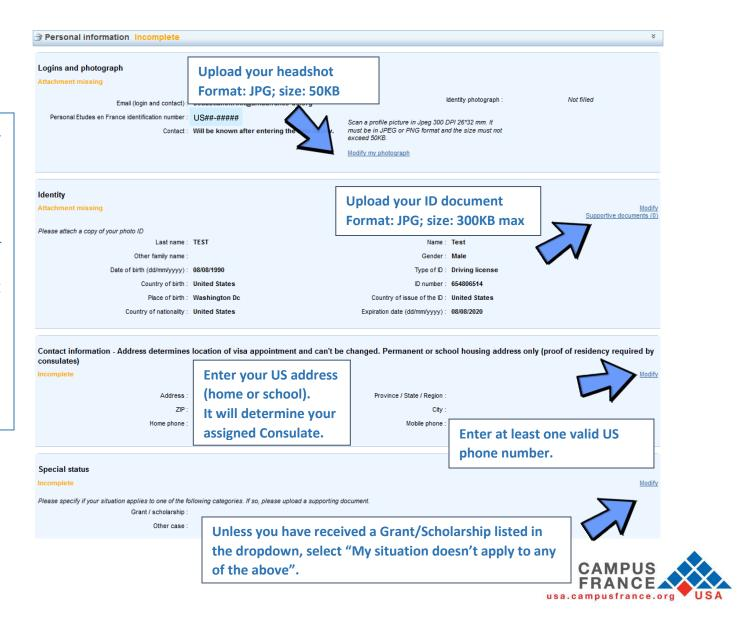
Personal Information / Contact Information



Tips to upload documents:

If the document you are trying to upload is too big, please try the following:

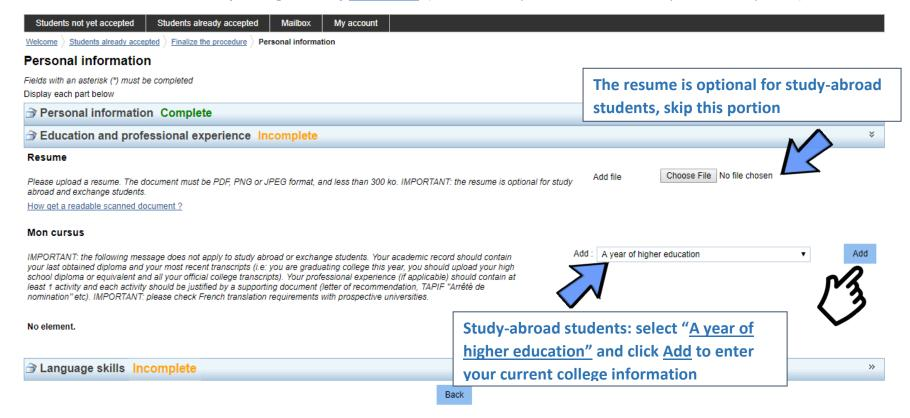
- 1- Use the snipping tool
- 2- Take a picture with your phone or camera on a low quality/pixel setting
- 3- For Macs: Open the PDF, then choose File >Export. Click the "Quartz Filter" pop-up menu, then choose Reduce File Size.



16) Education and professional experience

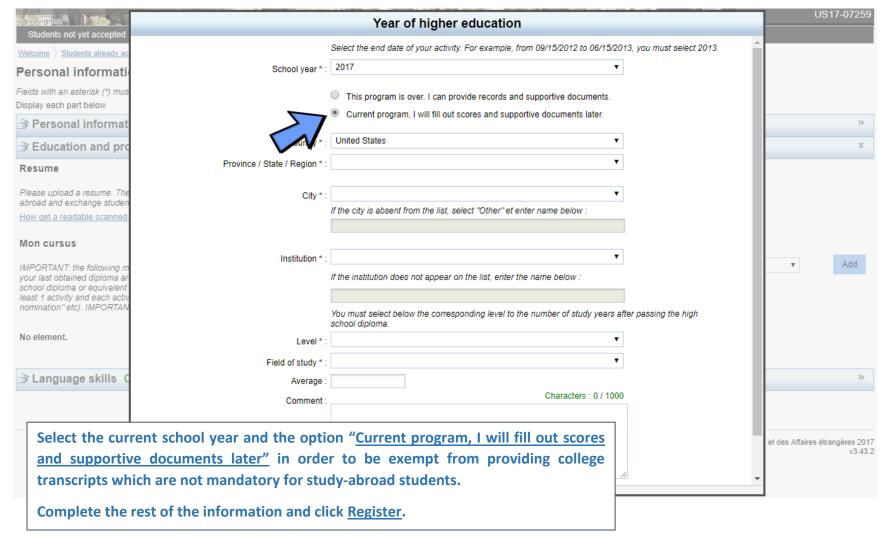


<u>If you are exempt from filling out the "Education and professional experience"</u> and "<u>Language skills"</u> sections, please go directly to page 22. (You are exempt if these fields already show "Complete".)





Education and professional experience

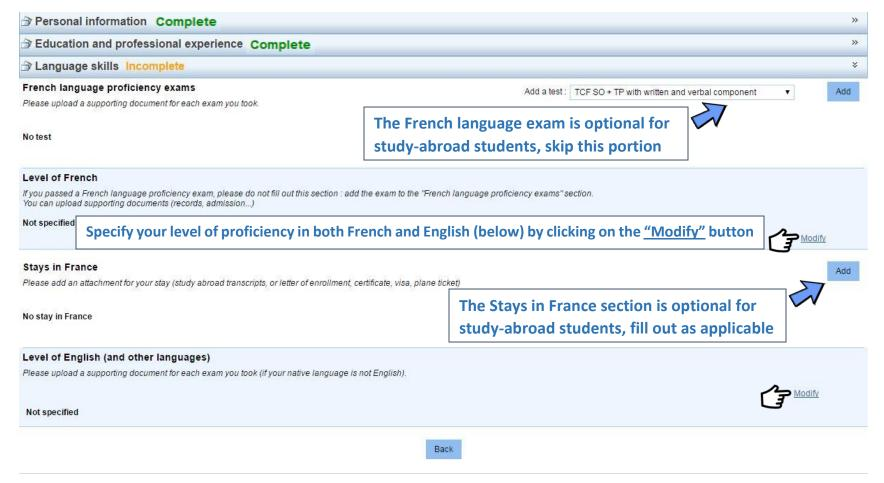




17) Language skills



If you are exempt from filling out the "Education and professional experience" and "Language Skills" sections, please go directly to page 22. (You are exempt if these fields already show "Complete".)



18) Check that all the sections are complete and click on "Back"



Welcome Students already accepted Finalize the procedure

Personal information

Personal information

Fields with an asterisk (*) must be completed

Display each part below

→ Personal information Complete	»
→ Education and professional experience Complete	»
→ Language skills Complete	»

Back





I am an undergraduate or graduate student in the U.S who has been selected to study for one or two semesters in a partner university in France and I received an official acceptance letter

Submit your application

19) Go to "Confirm the information and submit the application"



Students already accepted 1 - Finalize the procedure Select your study program in France and upload your official acceptance letter. Select the category that applies to your situation. Select a program You can combine several programs (i.e. French as a foreign language program followed by a Master's degree program) You can't combine several degree seeking programs (i.e. 2 Master's programs) Add: I am a study-abroad/exchange/dual-degree student Main study-program Study-abroad/exchange/dual-degree program Georgetown University - / Sciences Po Sciences Po - Site de Paris Supported: Study-abroad study-ab

Personal information Complete

Complete your file (personal information, education and diplomas, language tests,...)

From 01/09/2017 to 31/12/2017

Confirm the information and submit the application

Complete

Make sure you have filled out the form correctly before you submit it to Campus France USA. Warning: this is your final choice.

2 - Campus France USA is reviewing my file

×

documents (1)



20) Submit your application

❖ Step 1 - Check the box "I hereby certify that the above statements are true"



Confirm the information and submit the application

Make sure you have entered the information requested or complete your file.

Main study-program	Sciences Po Site de Paris	Complete	Access the section
	Georgetown University - / Sciences Po		
	Language skills	Complete	Access the section
	Education and professional experience	Complete	Access the section
	Personal information	Complete	Access the section
Personal information			

Review and submit the file to Campus France USA



I hereby certify that the above statements are true and correct to the best of my knowledge.

Warning: once you submit your file, you cannot make any changes!

I confirm my final choice to Campus France USA

You did not confirm if you reviewed your file.



I am an undergraduate or graduate student in the U.S who has been selected to study for one or two semesters in a partner university in France and I received an official acceptance letter

❖ Step 2 – Click on "I confirm my final choice to Campus France"



Confirm the information and submit the application

Make sure you have entered the information requested or complete your file.

Personal information			
	Personal information	Complete	Access the section
	Education and professional experience	Complete	Access the section
	Language skills	Complete	Access the section
Main study-program	Georgetown University - / Sciences Po Sciences Po Site de Paris	Complete	Access the section

Review and submit the file to Campus France USA

■ I hereby certify that the above statements are true and correct to the best of my knowledge.

Warning: once you submit your file, you cannot make any changes!

I confirm my final choice to Campus France USA





I am an undergraduate or graduate student in the U.S who has been selected to study for one or two semesters in a partner university in France and I received an official acceptance letter

Your file has been submitted.



Confirm the information and submit the application



- · Your file has been submitted to Campus France USA
- · Please login regularly to follow the status of your file
- · You will receive tracking information in your personal mailbox



Make sure you have entered the information requested or complete your file.

Persona	Linfor	mation
---------	--------	--------

Main study-program

Personal information Complete Access the section

Education and professional experience Complete Access the section

Language skills Complete Access the section

Georgetown University - / Sciences Po Sciences Po

Site de Paris Complete Access the section

Review and submit the file to Campus France USA

I hereby certify that the above statements are true and correct to the best of my knowledge.

Warning: once you submit your file, you cannot make any changes!

The information we collect are subject to computer processing to help students willing to apply for higher education in France. If you accept, the information that Campus France collects will be retained and maintained during the length of your studies in France and after your studies are completed.

Click on "Students already accepted" to go back to the main application page.



I am an undergraduate or graduate student in the U.S who has been selected to study for one or two semesters in a partner university in France and I received an official acceptance letter

Main application page for Students already accepted



 ⇒ 1 - Finalize the procedure

 ⇒ 2 - Campus France USA is reviewing my file

Campus France will review your file.

IMPORTANT: mail the processing fee and the required documents to Campus France USA (more instructions at usa campusfrance.org/en/rubrique/application) and come back regularly to follow the status of your file.

Tous droits réservés - Ministère de l'Europe et des Affaires étrangères 2017 v3.43.2

Go to your Mailbox to send messages to Campus France USA or to check the progress of your file.



YOU HAVE NOT FINISHED THE PROCESS!!!

In order for the process to be complete you must:

- Pay the Campus France Fee
- Email your receipt to ilorecki@syr.edu



STEP 2 I pay the Campus France fee online

Option 1: Regular Service - \$190



Processing time: Up to 3 weeks upon reception of the complete application (most students will use this option)

Option 2: Expedited Service* - \$340



Processing time: Up to 3 business days upon reception of the complete application (only use this option if instructed by your Admissions Counselor)

To pay online**, please go to our website (usa.campusfrance.org>Application>Students already accepted)



^{*} Applicants must be eligible for Expedited Service. For more information, please check: http://www.usa.campusfrance.org/en/temoignage/students-already-accepted-expedited-service-3-business-days

^{**} No other type of payment will be accepted

STEP 3 I Email my payment receipt to jlorecki@syr.edu

Regular Service (Option 1):

Applicants are required to send their payment receipt via email to jlorecki@syr.edu. This receipt will come from 'noreply@mail.authorize.net' and have the subject line 'Transaction Receipt from USA.CAMPUSFRANCE.ORG for \$190.00 (USD)'

Syracuse Abroad cannot submit your Campus France application until you have emailed your receipt to jlorecki@syr.edu



WHAT'S NEXT?

Save the confirmation message you receive from Campus France USA. You will need this for your visa appointment (both group and independent).

<u>If your application was correctly completed</u>, **within 3 weeks** after Campus France **receives** your application from Syracuse Abroad a notification will be sent to the email you provided. Please save this email for your visa application.

Only one document from Campus France USA is requested for your visa appointment:

 The <u>email</u> stating your Campus France application has been approved (The subject line should read "USXX-XXXXX-XXX / Your Campus France file has been processed")



